

# Happy 20<sup>th</sup> Anniversary Nordic Association of Electricity Traders



The Triumph of Technology and the Exciting Evolution of Global Energy April 14<sup>th</sup> 2016 **Nordic Association of Electricity Traders** by David Fuller fullertreacymoney.com The Lansdowne Club – 9 Fitzmaurice Place London W1J 5JD, UK



## Thanks to technology

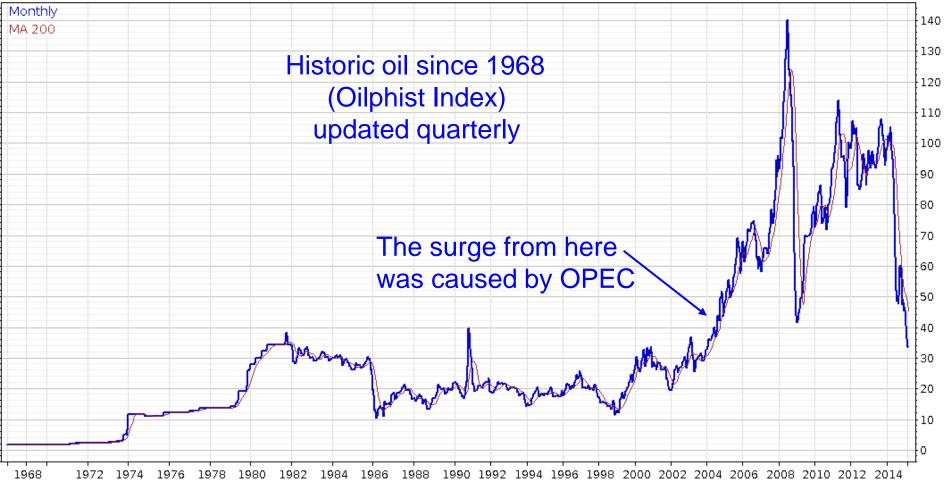
the energy price bubble is over forever,

at least for countries with sensible energy policies,

including fracking, new nuclear and renewables

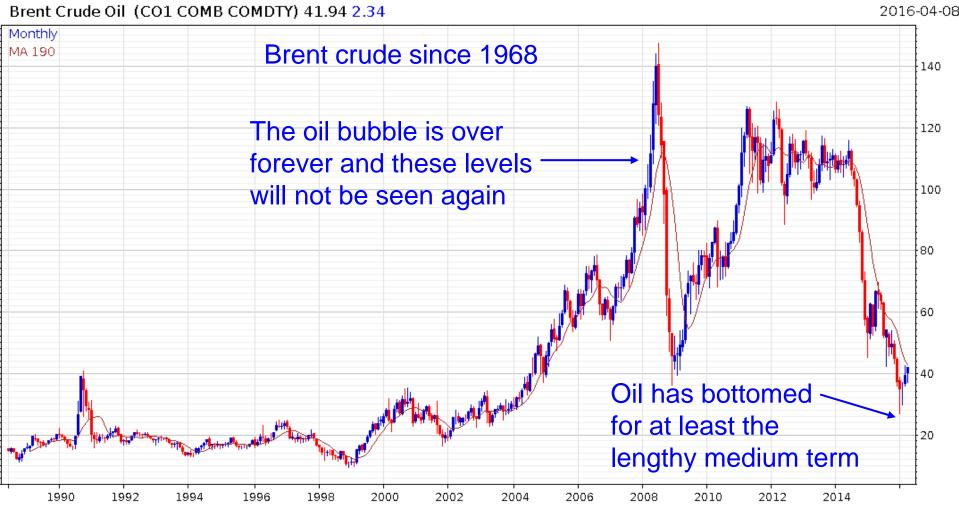
### Historic Oil (OILPHIST INDEX) 33.75 0.13





www.fullertreacymoney.com

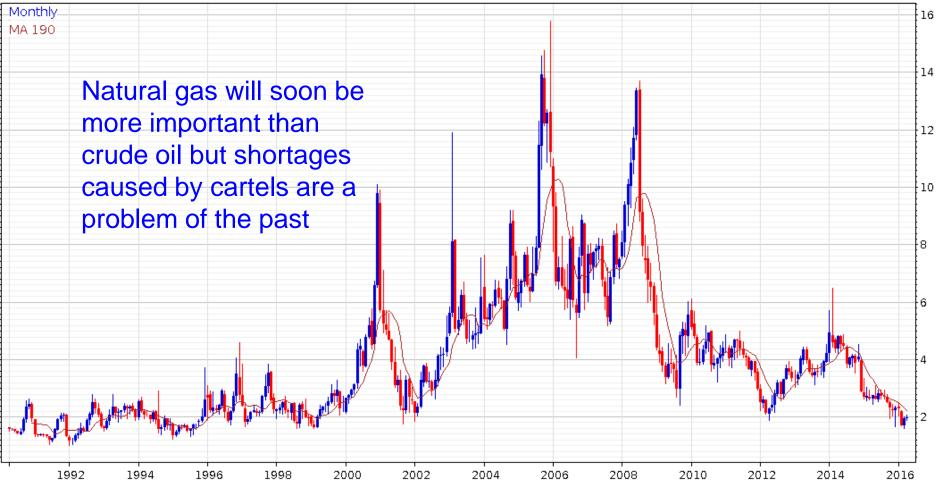
**Empowerment Through Knowledge** 



www.fullertreacymoney.com

This website is @ 2008-2016 Fuller Treacy Money plc. All rights reserved

**Empowerment Through Knowledge** 



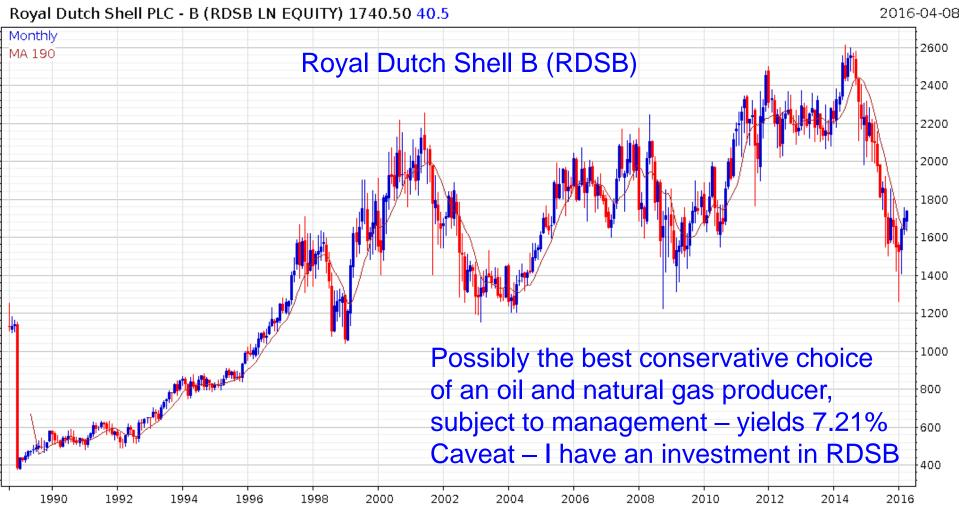
www.fullertreacymoney.com

Natural Gas (NG1 COMB COMDTY) 1.99 0.03

2016-04-08

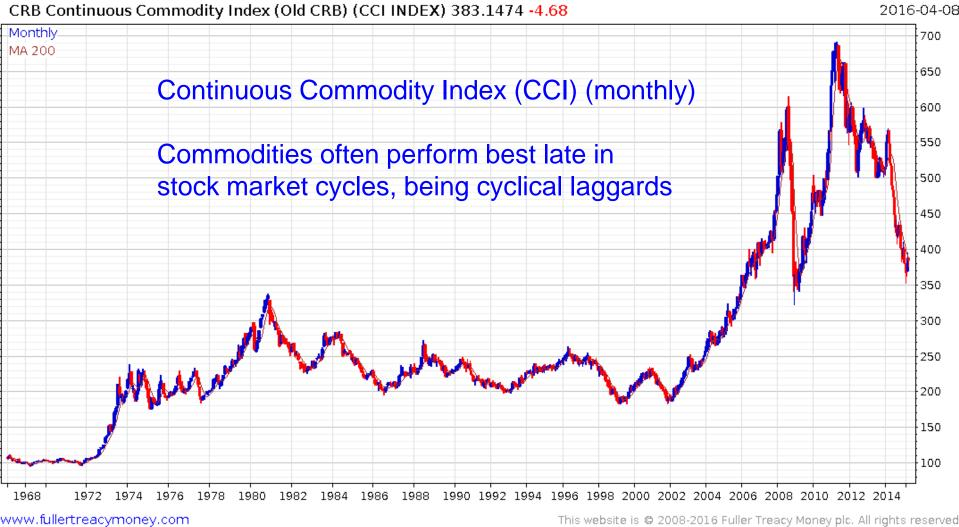
This website is @ 2008-2016 Fuller Treacy Money plc. All rights reserved

**Empowerment Through Knowledge** 



www.fullertreacymoney.com

**Empowerment Through Knowledge** 



Empowerment Through Knowledge

CRB Continuous Commodity Index (Old CRB) (CCI INDEX) 383.1474 -0.21




www.fullertreacymoney.com

This website is @ 2008-2016 Fuller Treacy Money plc. All rights reserved

2016-04-08



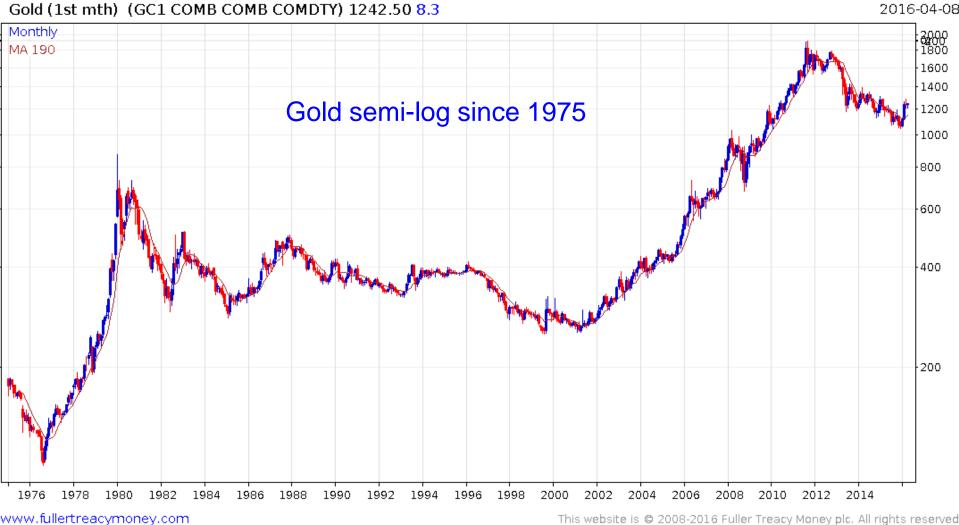




Gold often rises temporarily on fear but is now slowly being remonetized in the eyes of international investors.

In recent years, investors shunned gold due to the Dollar's strength and deflation fears. Today, the \$ is weaker and gradually rising commodity prices will revive inflationary expectations.

**Empowerment Through Knowledge** 

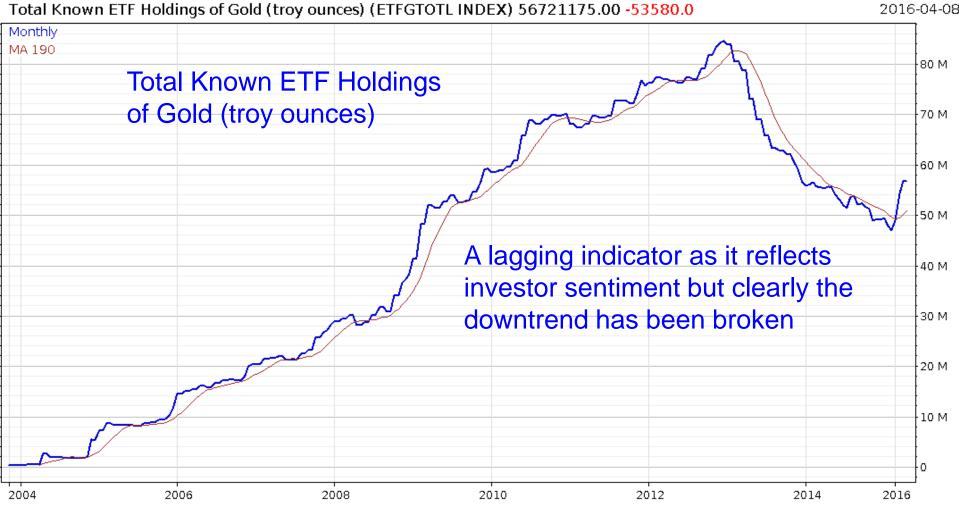


Empowerment Through Knowledge



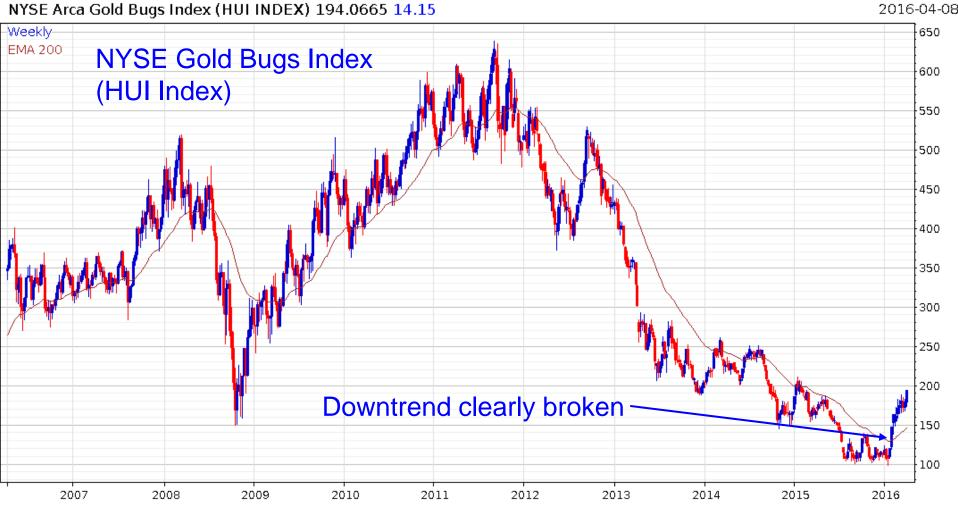
www.fullertreacymoney.com

**Empowerment Through Knowledge** 



www.fullertreacymoney.com

**Empowerment Through Knowledge** 



www.fullertreacymoney.com

This website is @ 2008-2016 Fuller Treacy Money plc. All rights reserved



www.fullertreacymoney.com

**Empowerment Through Knowledge** 



This website is @ 2008-2016 Fuller Treacy Money plc. All rights reserved

www.fullertreacymoney.com

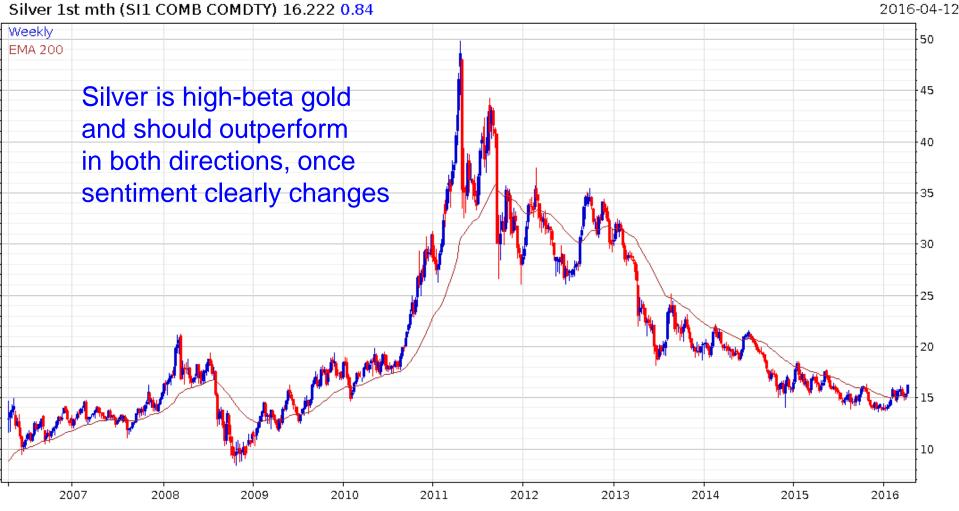
Empowerment Through Knowledge



www.fullertreacymoney.com

This website is @ 2008-2016 Fuller Treacy Money plc. All rights reserved

**Empowerment Through Knowledge** 



www.fullertreacymoney.com

**Empowerment Through Knowledge** 



www.fullertreacymoney.com

**Empowerment Through Knowledge** 



www.fullertreacymoney.com

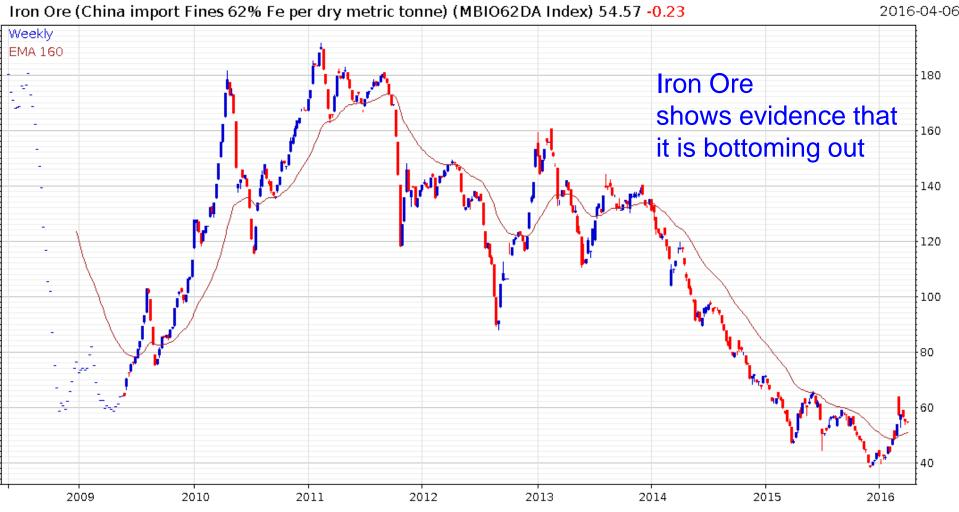
**Empowerment Through Knowledge** 



www.fullertreacymoney.com

This website is @ 2008-2016 Fuller Treacy Money plc. All rights reserved

**Empowerment Through Knowledge** 



www.fullertreacymoney.com

This website is @ 2008-2016 Fuller Treacy Money plc. All rights reserved

Empowerment Through Knowledge



www.fullertreacymoney.com

This website is @ 2008-2016 Fuller Treacy Money plc. All rights reserved



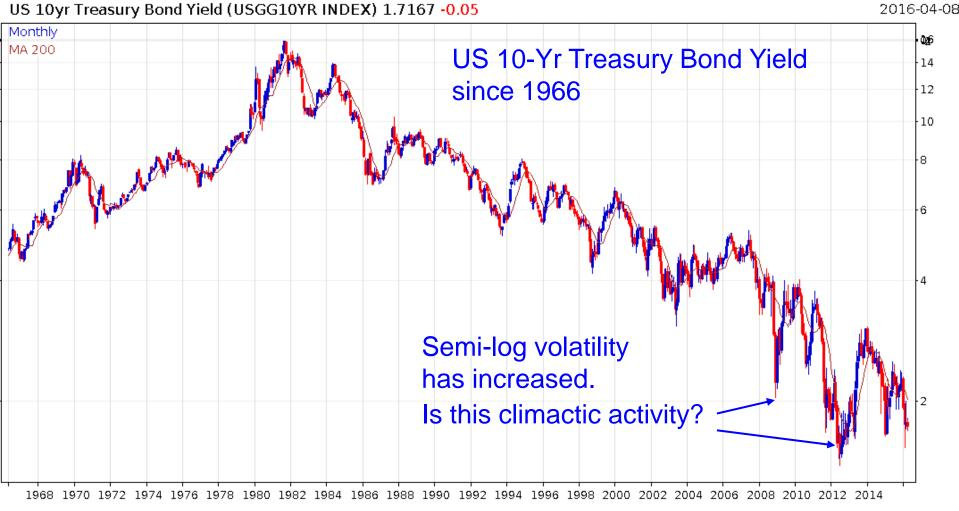
## Are US 10-year Treasury Bonds a bubble?

No, if you expect deflation and minimal GDP growth to persist for many more years.

Yes, if you think global GDP growth and/or inflationary pressures will rise over the next few years.

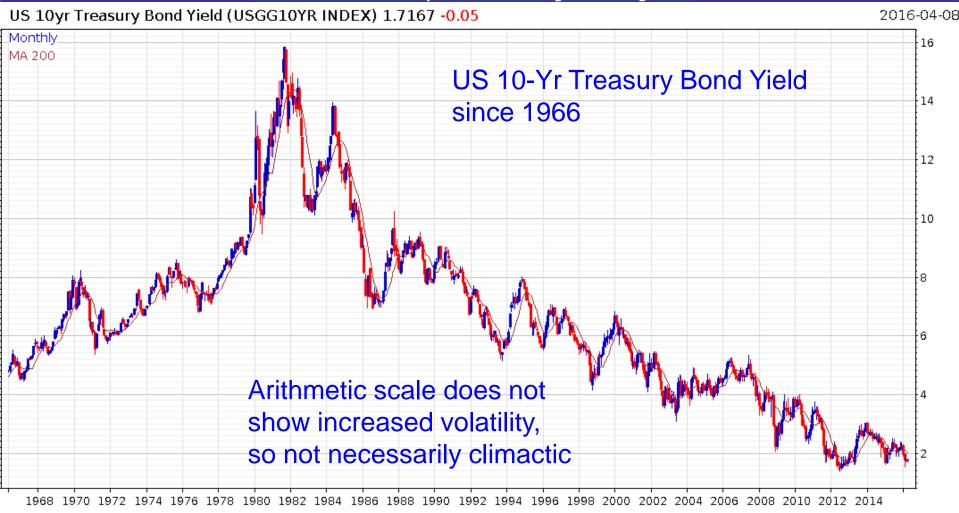
Common sense suggests government bond yields will not sustain record low yields beyond the lengthy medium term.

Empowerment Through Knowledge



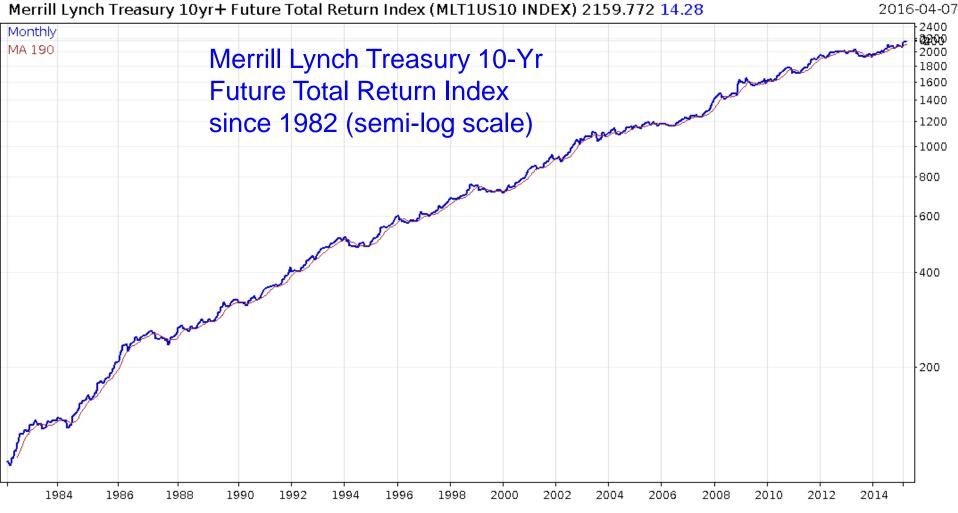
www.fullertreacymoney.com

**Empowerment Through Knowledge** 



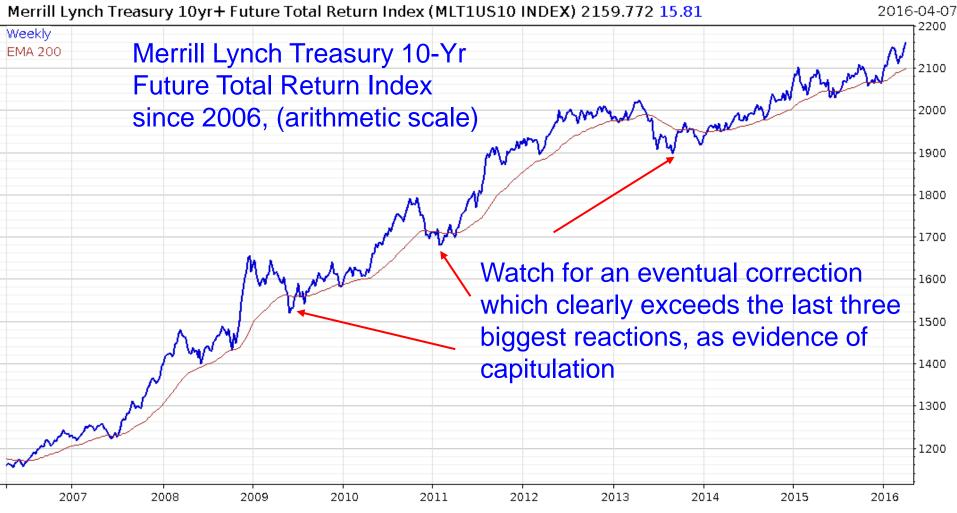
www.fullertreacymoney.com

**Empowerment Through Knowledge** 



www.fullertreacymoney.com

**Empowerment Through Knowledge** 



www.fullertreacymoney.com



### **Global Stock Markets**

A number of recoveries from bear market lows

Wall Street is short-term overbought in upper side of ranges

A number of other stock markets are short-term overbought

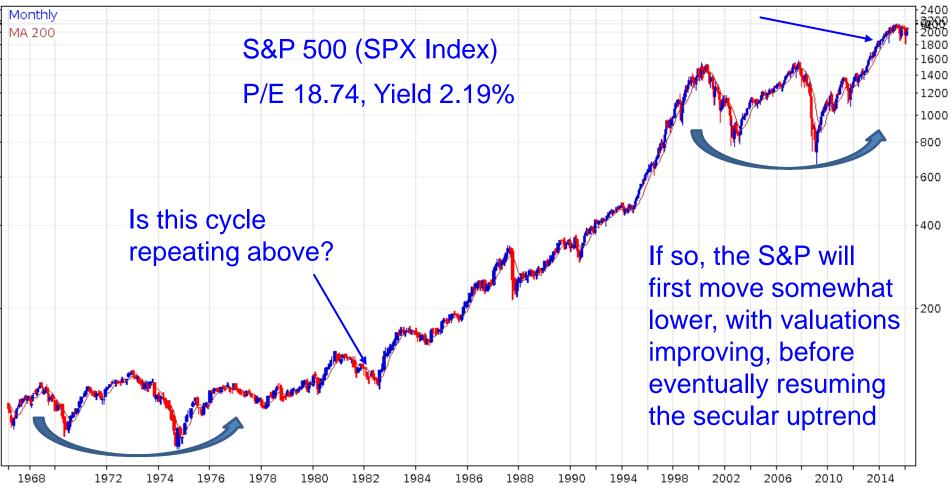
US corporate profits are declining, on average, for a third straight quarter and valuations are not cheap

Contra-cyclical commodity shares are now outperforming

Empowerment Through Knowledge

#### S&P 500 (SPX INDEX) 2041.99 -17.75





www.fullertreacymoney.com

#### S&P 500 (SPX INDEX) 2041.99 -5.61

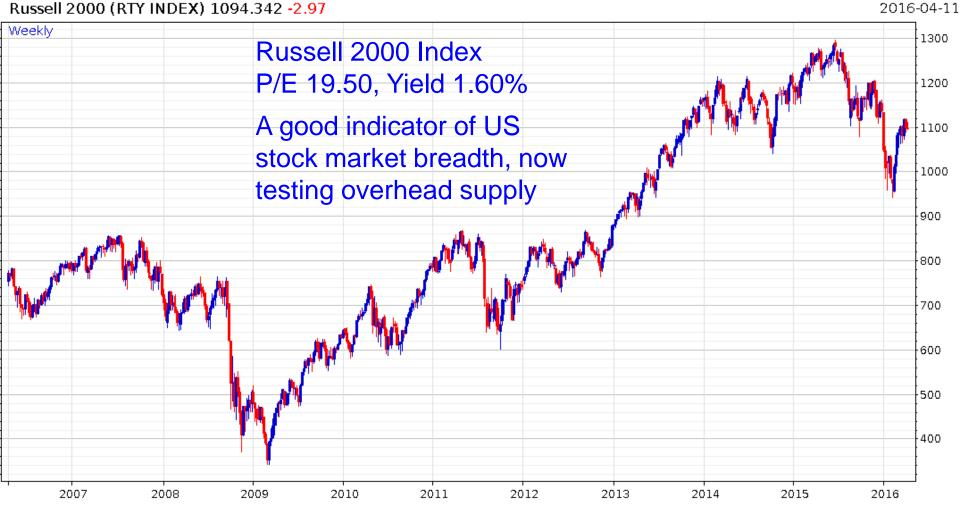


www.fullertreacymoney.com

This website is @ 2008-2016 Fuller Treacy Money plc. All rights reserved

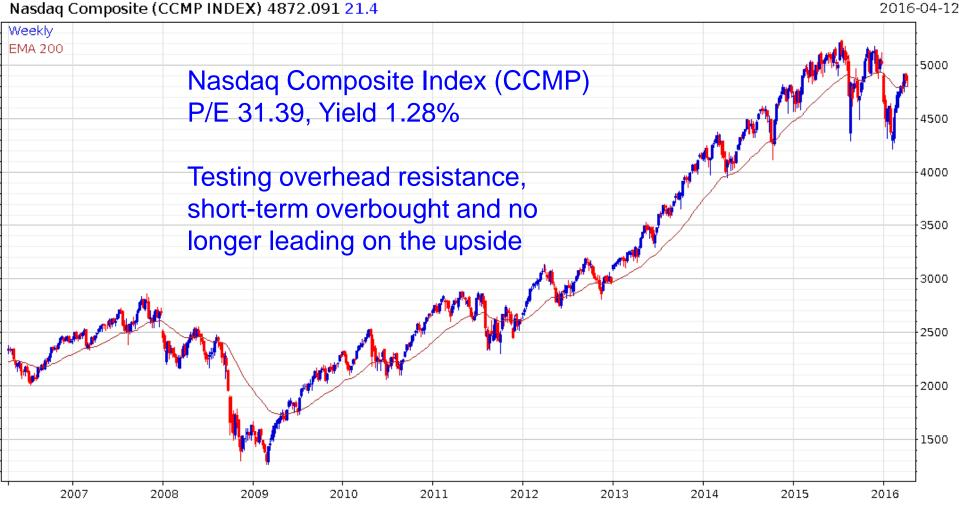
2016-04-11

**Empowerment Through Knowledge** 



www.fullertreacymoney.com

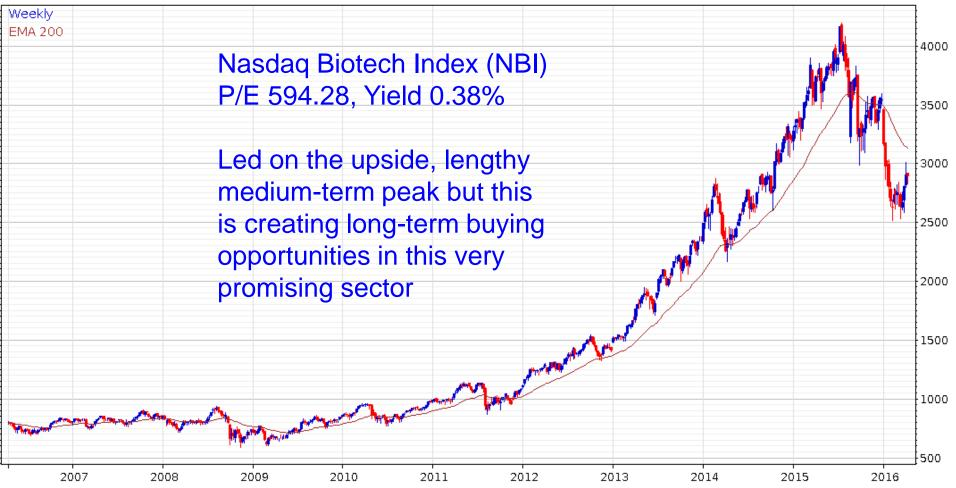
**Empowerment Through Knowledge** 



www.fullertreacymoney.com

Empowerment Through Knowledge

#### NASDAQ Biotech Index (NBI INDEX) 2885.916 -15.61



www.fullertreacymoney.com

2016-04-12

This website is @ 2008-2016 Fuller Treacy Money plc. All rights reserved

**Empowerment Through Knowledge** 

### Apple (AAPL US EQUITY) 110.44 1.78



www.fullertreacymoney.com

This website is @ 2008-2016 Fuller Treacy Money plc. All rights reserved

2016-04-12

**Empowerment Through Knowledge** 



www.fullertreacymoney.com

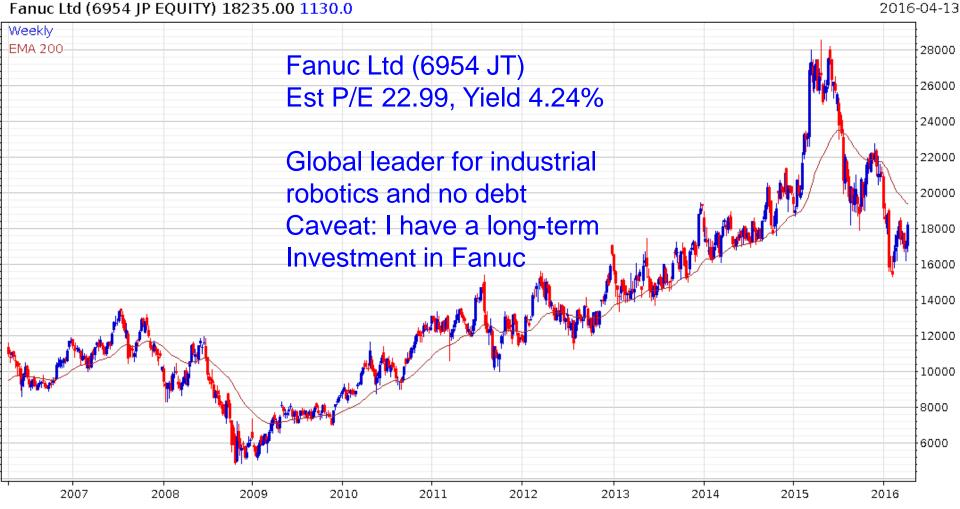
**Empowerment Through Knowledge** 



www.fullertreacymoney.com

This website is @ 2008-2016 Fuller Treacy Money plc. All rights reserved

**Empowerment Through Knowledge** 



www.fullertreacymoney.com

This website is @ 2008-2016 Fuller Treacy Money plc. All rights reserved

Empowerment Through Knowledge





www.fullertreacymoney.com

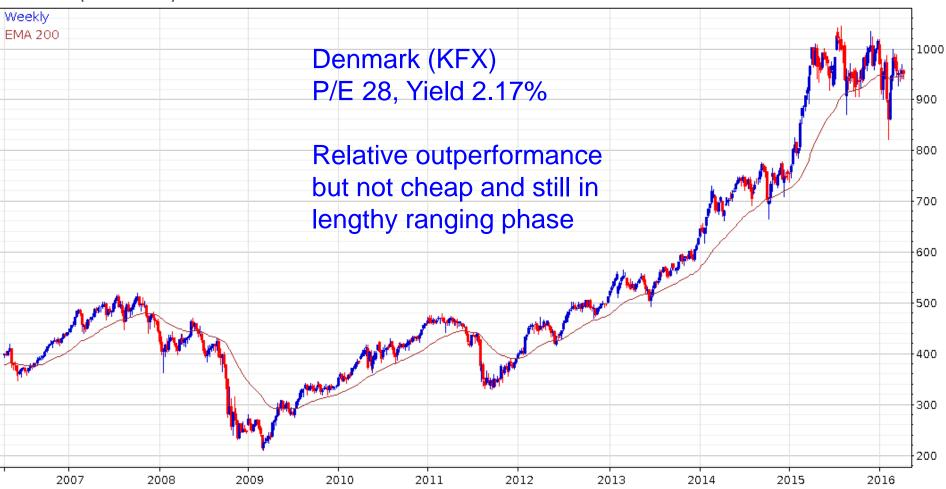
This website is @ 2008-2016 Fuller Treacy Money plc. All rights reserve



# **Nordic Stock Markets**

**Empowerment Through Knowledge** 

#### Denmark (KFX INDEX) 949.433 -7.47



www.fullertreacymoney.com

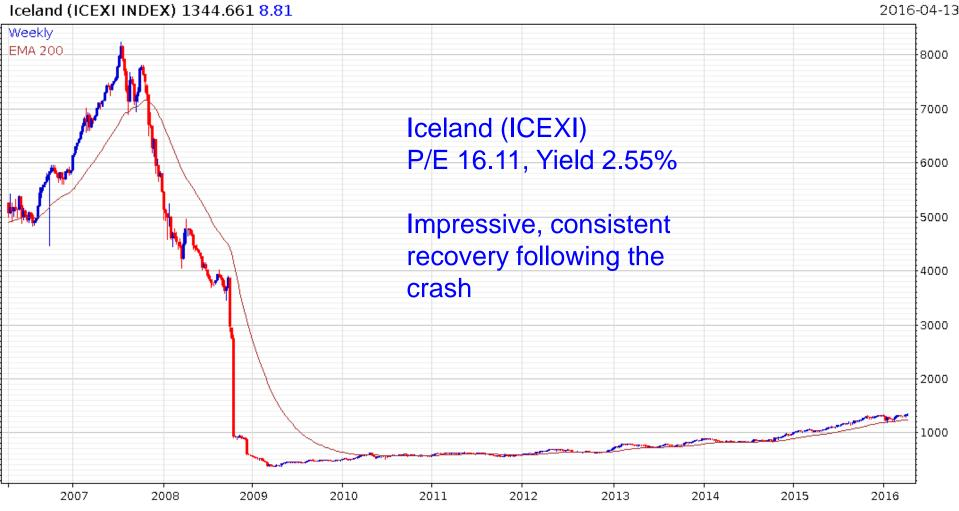
This website is @ 2008-2016 Fuller Treacy Money plc. All rights reserved

#### Finland (HEX INDEX) 7970.278 138.91



www.fullertreacymoney.com

**Empowerment Through Knowledge** 



www.fullertreacymoney.com

**Empowerment Through Knowledge** 

#### Iceland (ICEXI INDEX) 1344.661 8.81

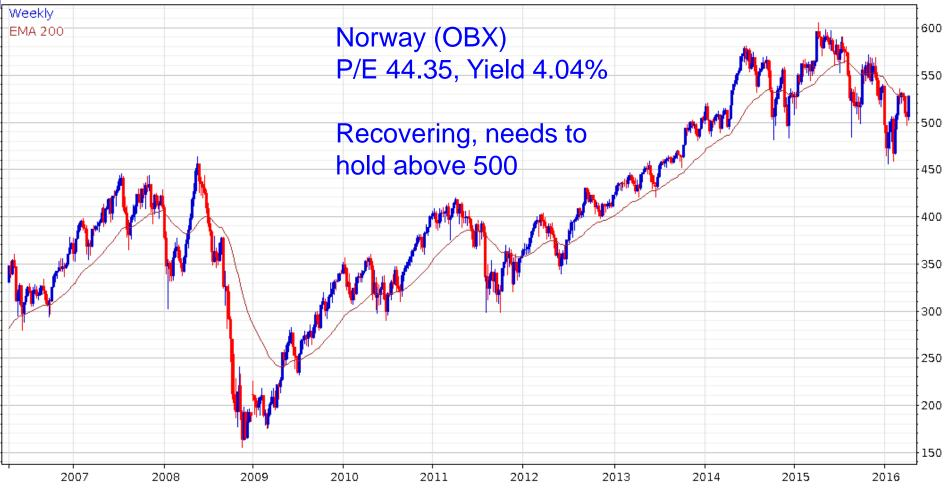


www.fullertreacymoney.com

This website is @ 2008-2016 Fuller Treacy Money plc. All rights reserved

**Empowerment Through Knowledge** 

#### Norway (OBX INDEX) 528.35 22.98



www.fullertreacymoney.com

This website is @ 2008-2016 Fuller Treacy Money plc. All rights reserved

**Empowerment Through Knowledge** 



www.fullertreacymoney.com




## Many thanks for your interest! Any questions?

### Please visit our site: www.fullertreacymoney.com





### GERMANY'S OPEN DOOR POLICY ...







Technical warning signs to watch for among indices

- Trend acceleration relative to 200-day moving averages
- Declining market breadth (fewer shares rising)
- Failed upside breakouts from trading ranges
- Loss of uptrend consistency characteristics
- Churning price action relative to recent trading ranges
- Breaks of 200-day moving averages
- Broadening patterns for trading ranges following uptrends
- 200-day moving averages turn downwards
- Resistance is encountered beneath declining 200-day MAs
- Previous rising lows are replaced by lower rally highs
- Indices fall faster than they rose to their highs